The one for many applications.



ZEISS BOSELLO MAX



Seeing beyond

ZEISS BOSELLO MAX

A system that really fits your needs! High flexibility and many configuration options make ZEISS BOSELLO MAX the perfect match for 2D and optionally 3D X-ray inspections of different types and sizes of castings.

6

2

SAVE TIME

The software-controlled coordination and alignment between source and detector allows fast inspection times. Additionally, this unique set-up of a virtual C-arm is more robust and mechanically sound.



GET SHARP RESULTS

The unique image processing algorithms of our software guarantee best 2D image quality. Using additional filters and image corrections, the software can visualize even small defects more reliably.

Unprocessed image

Intermediate processed image

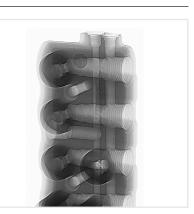




SEE IT IN 3D

All ZEISS BOSELLO MAX systems are CT ready, which means you can easily capture a set of images to generate 3D models of your castings. This option allows you to get more information about the defects, including its threedimensional volume and location in a third-party software.

2D





HIGH FLEXIBILITY

Get the system you need! ZEISS BOSELLO MAX comes with many hardware and software options. We help you configure the optimum system for your applications – be it scanning small light metal parts or inspecting large steel parts weighing up to 200 kg with 450 kV!



The large double sliding doors and the possibility to shift the table to an external position allow a very convenient and easy loading of the system.

ZEISS

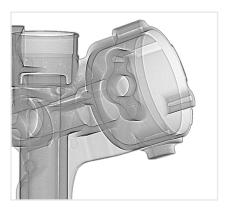
BOSELLO MAX



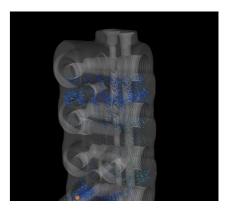
CLEVER AND ROBUST DESIGN

With its robust design ZEISS BOSELLO MAX is perfectly built for the production environment. The light-weight construction is completely self-contained and allows easy transportation and installation. With the controller panel being directly attached to the system, it saves you valuable space, resulting in a lower cost of ownership.

Final processed image



3D



System description	
Sensor technology	8/10/16 inches Flat panel detector
Software	BHT IP Plus
Applications	2D X-ray inspection

Radiation generation	on and sensor technolgy							
ZEISS BOSELLO MA	x		70.120 CNC					
X-ray equipment	Max. tube voltage	in kV	160	225	320	450		
	Max. target performance	in W	800/1800 640/640	800/1800	800/1800	700/1200		
	Focal spot size acc. EN12543 ¹⁾	in mm	0.4/1.0 1.0/1.0 ²⁾	0.4/1.0	0.4/1.0	0.4/1.0		
Flat panel detector 8 inch	Number of pixels		1024 x 1024					
	Pixel size	in µm	200					
	Active area	in mm	200 × 200					
	Frame rate (14 bit ADC)	in fps	15/30 (1 x 1/2 x 2 binning mode)					
	Frame rate (16 bit ADC)	in fps	25/50 (1 x 1/2 x 2 binning mode)					
Flat panel detector	Number of pixels		1792 x 2176					
10 inch	Pixel size	in µm	139					
	Active area	in mm	250 x 300					
	Frame rate (16 bit ADC)	fps	9/30 (1 x 1/2 x 2 binning mode)					
Flat panel detector	Number of pixels		2048 x 2048					
Option 1	Pixel size	in µm	200					
	Active area	in mm	400 x 400					
	Frame rate (16 bit ADC)	in fps	15/30 (1 x 1/2 x	2 binning mode)				
Flat panel detector 16 inch ³⁾	Number of pixels		4096 x 4096					
Option 2	Pixel size	in µm	100					
	Active area	in mm	400 x 400					
	Frame rate (16 bit ADC)	in fps	3.75/7.5 (1 x 1/	(2 x 2 binning mode)				

ZEISS BOSELLO MAX			80.150 CNC	
X-ray equipment	Max. tube voltage	in kV	160	225
	Max. target performance	in W	800/1800 640/640	800/1800
	Focal spot size acc. EN12543 ¹⁾	in mm	0.4/1.0 1.0/1.0 ²⁾	0.4/1.0
Flat panel detector	Number of pixels		1024 x 1024	
8 inch	Pixel size	in µm	200	
	Active area	in mm	200 x 200	
	Frame rate (14 bit ADC)	in fps	15/30 (1 x 1/2 x 2 binning mode)	
	Frame rate (16 bit ADC)	in fps	25/50 (1 x 1/2 x 2 binning mode)	
Flat panel detector	Number of pixels		1792 x 2176	
10 inch	Pixel size	in µm	139	
	Active area	in mm	250 x 300	
	Frame rate (16 bit ADC)	fps	9/30 (1 x 1/2 x 2 binning mode)	
Flat panel detector	Number of pixels		2048 x 2048	
16 inch ³⁾ Option 1	Pixel size	in µm	200	
	Active area	in mm	400 x 400	
	Frame rate (16 bit ADC)	in fps	15/30 (1 x 1/2 x 2 binning mode)	
Flat panel detector	Number of pixels		4096 x 4096	
Option 2	Pixel size	in µm	100	
	Active area	in mm	400 x 400	
	Frame rate (16 bit ADC)	in fps	3.75/7.5 (1 x 1/2 x 2 binning mode	e)

Deviation from EN 12543-2: evaluation of the focal spot based on 25% threshold.
 Focal spot size 1.0/1.0 mm does not apply to ZEISS BOSELLO MAX 100.150 (200 CNC). Extra stroke on request.
 320 mm option not available for ZEISS BOSELLO MAX 70.120 CNC 160 kV and 225 kV versions.

ZEISS BOSELLO MAX			100.150 (200) CNC		
X-ray equipment	Max. tube voltage	in kV	160	225	
	Max. target performance	in W	800/1800	800/1800	
	Focal spot size acc. EN12543 ¹⁾	in mm	0.4/1.0	0.4/1.0	
Flat panel detector	Number of pixels		1024 x 1024		
8 inch	Pixel size	in µm	200		
	Active area	in mm	200 x 200		
	Frame rate (14 bit ADC)	in fps	15/30 (1 x 1/2 x 2 binning mode)		
	Frame rate (16 bit ADC)	in fps	25/50 (1 x 1/2 x 2 binning mode)		
Flat panel detector	Number of pixels	_	1792 x 2176		
10 inch	Pixel size	in µm	139		
	Active area	in mm	250 x 300		
	Frame rate (16 bit ADC)	fps	9/30 (1 x 1/2 x 2 binning mode)		
Flat panel detector 16 inch ³⁾	Number of pixels		2048 x 2048		
Option 1	Pixel size	in µm	200		
	Active area	in mm	400 x 400		
	Frame rate (16 bit ADC)	in fps	15/30 (1 x 1/2 x 2 binning mode)		
Flat panel detector	Number of pixels		4096 x 4096		
Option 2	Pixel size	in µm	100		
	Active area	in mm	400 x 400		
	Frame rate (16 bit ADC)	in fps	3.75/7.5 (1 x 1/2 x 2 binning mode)		

Inspection range						
ZEISS BOSELLO MAX				70.120 CNC	80.150 CNC	100.150 (200) CNC
Inspection range 2D	Max. Diameter Max. Height			700		1000 1500 (2000)
				1200		
Inspection range 3D ⁵⁾	Max. D	Diameter	in mm	160/320 ³⁾	160/320	160/320
	Max. Height		in mm	160/320 ³⁾	160/320	160/320
Workpiece	_					
ZEISS BOSELLO MAX		70.120 CNC		80.150 CM	NC	100.150 (200) CNC
	in kV	160/225	320 /450	160/225		160/225
Max. workpiece weight	in kg	80	120 Opt. up to 2	80 50		80

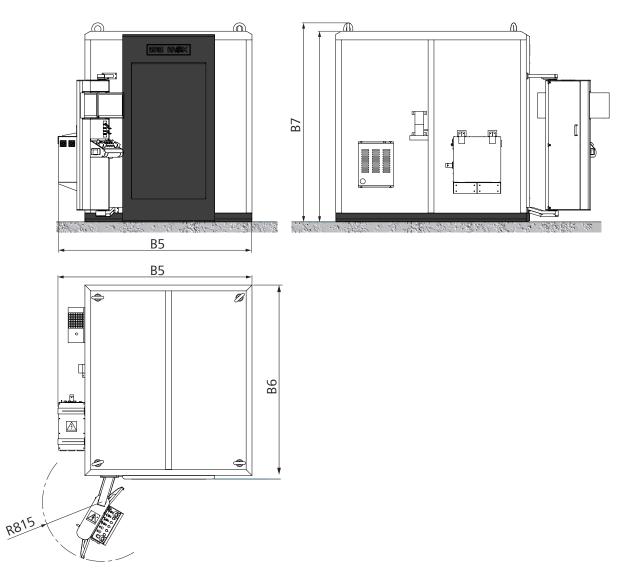
Axes				
ZEISS BOSELLO MAX		70.120 CNC	80.150 CNC	100.150 (200) CNC
Tilt angle beam		± 30°	± 30°	± 30°
Total number of axes		5 + 2 (shutter) CNC control driven by brushless motors	5 + 2 (shutter) CNC control driven by brushless motors	5 + 2 (shutter) CNC control driver by brushless motors
Axes speed	in m/min	up to 15	up to 15	up to 15

Deviation from EN 12543-2: evaluation of the focal spot based on 25% threshold.
 320 mm option not available for ZEISS BOSELLO MAX 70.120 CNC 160 kV and 225 kV versions.
 CT measuring cylinder with 16 inch detector 320 x 320 mm.

ZEISS BOSELLO MAX	70.120 CNC		80.150 CNC	100.150 (200) CNC
	160 kV/225 kV	320 kV/450 kV	160 kV/225 kV	160 kV/225 kV
Radiation shielded cabinet	Self contained lead and steel, movable by fork-lift	Self contained lead and steel, movable by crane	Self contained lead and steel, movable by fork-lift	Self contained lead and steel movable by fork-lift
Protective enclosure	In complience w	ith the strictest inte	ernational regulations for fully shield	led radiation devices.

ZEISS BOSELLO MAX	70.120 CNC/80.150 CNC/100.150 (200) CNC					
	160 kV	250 kV	320 kV	450 kV		
Power rating	Power supply: 2 x 230 V AC (±10%) 50 Hz single phase Max. power consumption: 2 x 4 kVA	Power supply: 2 x 230 V AC (± 10%) 50 Hz single phase Max. power consumption: 2 x 4 kVA	Power supply: 2 x 230 V AC (±10%) 50 Hz single phase Max. power consumption: 2 x 4 kVA	Power supply: 2 x 230 V AC (+- 10%) 50 Hz single phase Max. power consumption: 2 x 4 kVA		
Approvals						

ZEISS BOSELLO MAX sizes	Dimensions in	Weight in kg		
	Overall machine			
	Width	Length	Height	
	B6	B5	B7	
70.120 CNC 160 kV/225 kV	1700	1700	2200	2400/2900
70.120 CNC 320kV/450 kV	2200	2200	2450	11000/16000
80.150 CNC 160 kV/225kV	2000	2000	2600	3300/3800
100.150 (200) CNC 160 kV/225kV	2600	2600	2600	3800/4500



Carl Zeiss

Industrielle Messtechnik GmbH

 73446 Oberkochen / Germany

 Sales:
 +49 7364 20-6336

 Service:
 +49 7364 20-6337

 Fax:
 +49 7364 20-3870

 Email:
 info.metrology.de@zeiss.com

 Internet:
 www.zeiss.de/bosello

Carl Zeiss Industrial Metrology, LLC

6250 Sycamore Lane North Maple Grove, MN 55369/USA Phone: +1 763 744-2400 Fax: +1 763 533-0219 Email: info.metrology.us@zeiss.com Internet: www.zeiss.com/bosello