# Versatile 3D scanning solution for industrial demands



April 22, 2024



# ZEISS

# Versatile 3D scanning solution for industrial demands



ATOS 5 High-speed 3D scanning system



ATOS 5 for Airfoil
Precise scanning of smallest details



ATOS 5X
Automated scanning for large volumes



ATOS LRX
3D scanning for very large volumes

### Benefits



#### Versatile

Manual or automated setup, shop floor or measuring room

#### **Accelerated measuring times**

Fast data delivery due to advanced hardware and software

#### **Effective tool for analysis**

All-in-one: measurement, inspection and reporting

#### **Numerous application fields**

Broad range of applications from airfoils to mega castings

#### Robust

Developed for industrial use



ZEISS April 22, 2024

## Versatile



Variable system for individual requirements

Manual, semi-automated or automated setup

Shop floor or measuring room

Growing with customer needs





# Accelerated measuring times



Generation of full-field 3D measuring coordinates

Fast data delivery thanks to advanced camera technology, powerful light source and high-performance software

Maximum speed with large measuring areas in automated setup

Faster results and less scrap



# Effective tool for analysis



Powerful combination of hardware and software

Consistent workflow for scanning, inspection and reporting

3D measurement technology software with active parametric concept and customization via Python interface

Digital twin for inspection, adaptive manufacturing, simulation and reverse engineering



ZEISS April 22, 2024

# **ATOS 5 Series**Effective tool for analysis



ATOS 5 series come with the ZEISS INSPECT Optical 3D software

- Industry standard for 3D inspection and evaluation
- Wide range of inspection options
- Up-to-date integration of inspection standards

Scanning, inspection and reporting from a single source:

- Import CAD data
- Create polygon meshes from point cloud
- Execute 3d inspections



ZEISS April 22, 2024

# **ZEISS INSPECT Optical 3D** Highlights



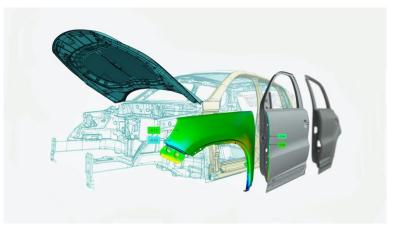
Mesh editing

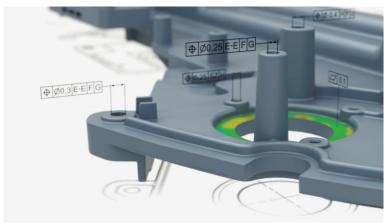
Nominal-actual comparison

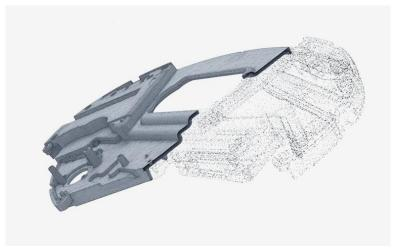
Geometric dimensioning

Digital assembly


Reporting











# Numerous application fields



Broad range of applications from airfoils to mega castings

Quality assurance of sheet metals, tools and molds, turbine blades, prototypes as well as injection-molded and cast parts


Automotive, consumer goods and aerospace industries

Accelerated time-to-market and maintenance of products

Quality assurance in ongoing production and fast process optimization











### Robust




Developed for industrial use

Protected optics, encapsulated electronics, dustproof and splashproof housing

Assured measuring data quality thanks to self-monitoring system that identifies changing conditions during operation

Absolute, accurate and traceable measurement data even under harsh conditions






# **ATOS Technology**

### **ATOS Performance**




- High-speed fringe projection
- Fast data processing
- High data throughput
- → Comprehensive quality information in reduced measuring time
- → Fast identification of optimal corrective measures
- → Cost efficiency



# **ATOS Technology**



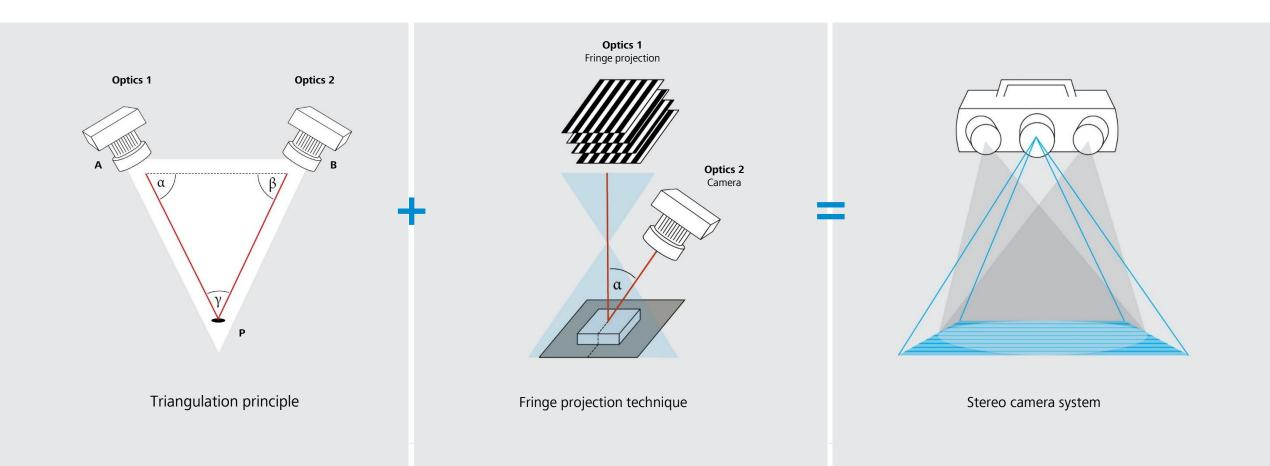
- Triple Scan Principle
- Blue Light Equalizer
- Self-monitoring system
- → Precise, full-field 3D coordinates (geometrical digital twin)
- → Detailed 3D information for comprehensive quality analyses
- → Improved product quality
- → Process safety in industrial applications



# **ATOS Technology**



The principle of triangulation combined with the fringe projection technique enables the stereo camera system to capture precise 3D coordinates.



# **Triple Scan Principle**

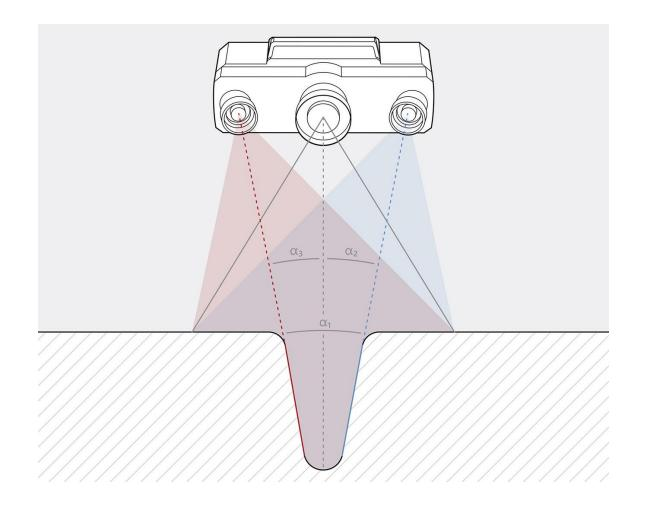


#### 3-in-1 sensor concept

- Right and left camera, each combined with the projector
- Three different views of the object in one measurement

#### **Measuring results**

- Reduces the number of individual measurements: faster measurement due to less individual measurements, even in case of complex parts
- Improved measurement of shiny surfaces by avoiding hotspots
- Improved measurement of deep pockets



# **Blue Light Equalizer**




#### **Bright LED light source**

Projection of very small fringes per unit area

- High detail resolution
- Precise coverage of complex geometries

Uniform, non-coherent, speckle-free light

- Low noise level
- Precise coverage of complex geometries
- Highest data quality





High-speed 3D scanning system




# Versatile scanner with highest data quality



High-resolution scanning system for the fast delivery of 3D measuring data in the production environment

ATOS 5 provides full-field 3D coordinates (up to 12 million independent measuring points per scan)

Fast measuring results due to GPU acceleration (processing of individual scans on the graphics card)



# Manual setup



- Manual use with tripod
- Mobile 3D metrology: System goes directly to the part
- Shop floor or measuring room

- → Flexibility
- → Early error detection
- → Fit for industrial use



# Manual setup



- Flexible measuring areas thanks to changeable measuring volumes
- Interchangeable lenses ensure high-precision measurements of medium-sized to big parts
- Changing from the smallest to the largest measuring volume is easy thanks to the fixed camera position



### Accessories: Touch Probe



- Point based measurements of areas that are difficult to access
- Measurements of regular geometries, direct comparison against CAD data
- Fast measurement of single points and online alignment



# Extension with photogrammetry



- Quick and precise measurement of 3D coordinates with the TRITOP optical photogrammetry system
- For the inspection of very large and often complex components, the portable solution captures reference point fields
- ATOS 5 uses these reference points to automatically transform the individual measurements
- → High accuracy for large and complex objects
- → Flexibility
- → Mobility



# Application areas



- Casting and forging
- Metal forming
- Plastics
- Additive Manufacturing



# Application areas



#### **Casting and forging**


Acceleration of all stages in sand casting, die cast, and investment casting processes

- Targeted correction of tools and patters
- Inspection of fitting for mold halves, cores and sliders
- Acceleration of tool try-out
- First article inspection
- Production control



# Application areas – Casting and forging







#### **Tracking**

ATOS 5 for single-point and multi-point tracking

- Component positioning for CNC machining
- Assembly analysis of molds and tools
- Positioning and assembly of sand cores and sand mold
- Online positioning of a component in the nominal position or in an assembly

#### **Back projection**

ATOS 5 projects elements onto real physical components to support machining and/or visualization

- Fast marking of cast blanks
- Projection of isolines and punch marks
- Marking for positioning in a milling machine

Marking of machining areas

# Application areas



#### **Metal forming**

Consistent quality assurance in stamping, bending, drawing, pressing and forming process chains

- Tool manufacturing
- Tool try-out and first article inspection
- Maintenance and repair
- Production control and assembly analysis



# Application areas



#### **Plastics**

ATOS 5 speeds up all phases of injection molding, blow molding and thermoforming by measuring complete surfaces of prototypes, electrodes, tools and injection-molded parts:

- Tool correction
- First article inspection
- Production control and assembly analysis




# Application areas



#### **Additive manufacturing**

ATOS 5 accelerates product development and launch:

- Fast and precise scanning of parts
- Dimensional quality check
- Improving CAD models
- Reverse engineering
- Direct 3D printing



# Upgrade from manual to automated in ScanBox systems



- Automated measurement, inspection and reporting
- Flexibility regarding measuring parts
- Fast measurement and high throughput
- Smart Teach
  - computes the required sensor positions for all inspection characteristics and CAD surfaces
- Easy operation via simplified user interface
- Reliability of measuring results/statistical process control
- Compact measuring system for industrial environments
- All-in-one solution from a single source





## Upgrade from manual to automated in ScanBox systems





#### **ScanBox Series 5**

ScanBox Series 6, 7, 8

#### ATOS 5

Industrial high-speed 3D scanning system for the precise acquisition of complex geometries

#### **ATOS 5 for Airfoil**

Precise scanning of smallest details

#### **ATOS 5X**

High-end scanning system for toolmaking, press and body shops

# ATOS Plus – Automated photogrammetry



#### **Integrated photogrammetry for ScanBox systems**

Automatically transforms individual measurements

- Transformation errors are not added up
- Regardless of object size and complexity

#### Highest accuracy

 Global accuracy instead of composite single scans from a local area

#### Process security

- Automated online monitoring of sensor status
- Traceability of calibration
- Traceability of movements





Precise scanning of smallest details



# Precise scanning of smallest details



High-speed scanner for small to medium-sized, complex parts of the aerospace and power generation industry

- Fan and turbine blades, blisks, drums and vanes from jet engines or gas turbines
- Propulsion systems (gears etc.)

→ Precise acquisition of smallest details and edge geometries



### Features



#### **Optimized working distance**

Highest data quality down to the smallest detail

#### **High stability**

Automated high-speed scanning

#### **Unique software functionalities**

Efficient inspection of airfoil sections



# Automated inspection in ZEISS ScanBox Series 5



Optical 3D measuring machine for the automated inline dimension analysis during production

ATOS 5 for Airfoil compatible with ScanBox 5110 and ScanBox 5120

- Fast measurement with high repeatability
- High stability (resistant to unwanted movements)





# Automated inspection in ZEISS ScanBox Series 5




Integrated software ZEISS INSPECT Airfoil for the efficient inspection of airfoil properties

- Max. profile thickness, points on the leading and trailing edge
- Centroid, profile mean line and twist analysis
- Flow inlet and exit angle, profile chord line and stagger angle
- User-defined inspection principles

Quality assurance in production

- Definition of wear control
- Trend analysis and statistical process control (SPC)
- Export of measuring results and reports to internal servers and databases





Automated scanning for large volumes



# Automated scanning for large volumes



Automated high-end scanning system for

- Toolmaking
- Press shop
- Car body manufacturing

Precise acquisition of large parts

 Large-field 3D scanning for measuring areas of up to 1,000 mm



#### **Features**



#### **Extremely bright laser light source**

Resistant to ambient light conditions

#### **Short exposure times**

Even for dark and shiny surfaces

#### **High detail resolution**

Low noise level and precise coverage of complex geometries

#### **Robust sensor design**


High accuracy in rough environments

#### **Process safety**

In industrial applications

#### Interference-free data transfer

Intelligent sensor communication using fiber optics



# Ultra-bright light source for high-speed scanning



#### **Integrated Laser Light Compressor**

Bundles multiple laser elements into a very bright light source

- Resistant to ambient light influences
- Reduced number of required scans
- Measuring areas of up to 1,000 mm
- → Simplified measuring setup
- → Short measuring time



# Automated scanning for large volumes





# Automated scanning for large volumes



Optical 3D measuring machine for the automated and production-related dimension analysis

Ideal for measuring large parts such as bodies in white, hang-on parts, marine engines and tools

High-speed scanning

Higher throughput due to up to three working areas

Multi-part fixture allows for measuring all hang-on parts without changing the fixtures

#### **Key applications**

- Quality assurance in production
- Full-field acquisition of cast blanks
- Quality control of milling tools
- Tool maintenance
- Analysis in master jig and cubing



# **ATOS 5X in ScanBox Systems**



All-in-one solution for efficient production control









**ScanBox Series 6** 

**ScanBox Series 7** 

**ScanBox Series 8** 



# **ATOS LRX**

3D scanning for very large volumes



# 3D scanning for very large volumes



ZEISS ATOS LRX is the specialist for fast scanning of very large surfaces.

Thanks to its powerful light source in combination with the very large measuring area, the sensor delivers precise full-field data in a short time especially for large parts.

ZEISS ATOS LRX captures up to  $2\times12$  million coordinate points with a single scan.



# Next generation laser light source



#### **Extremely bright laser light source**

- Generated by advanced integrated Laser Light Compressor
- Resistant to ambient light conditions
- Uniform, non-coherent, speckle-free light over the entire measuring area of 2000 x 1600 mm
- Short exposure times even for dark and shiny surfaces
- High detail resolution with precise coverage of complex geometries
- Accessories:
  - Touch probe for optically inaccessible areas
  - Photogrammetry with TRITOP



# Next generation laser light source



#### **High safety**


- Class 2 (no further protective measures)
- Built-in radar sensors automatically turn off the light source if the safety distance is not maintained and if they detect movements in the critical area
- No protective equipment, no laser safety officer necessary
- Interactive operation possible (using reduced projector light for operator convenience)
  - Touch probe
  - Live tracking
  - Backprojection

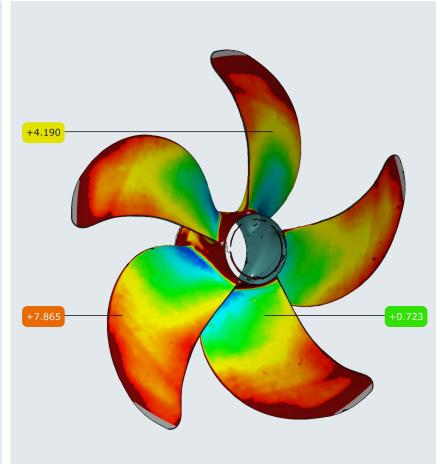


# Dimensional inspection with ZEISS INSPECT









# **Applications**



#### **Fast scanning of large surfaces**

ZEISS ATOS LRX serves applications for which neither large volume scanners (laser trackers or laser radars) nor the current fringe projection systems are well suited today: The fast measurement of large surfaces.

ZEISS ATOS LRX is a specialist. Applications include:

- Aerospace
- Automotive
- Casting
- Shipbuilding
- Wind power



# **Applications**





#### **Aerospace**

- Structural components like fuselage, wings, wing ribs, tail
- Outside fuselage (rivets ands gap/flush lines between panels)
- MRO (e.g. surface defects)



# **Applications**





#### **Automotive**

- Design (e.g. pre-milling of clay models)
- Crash testing



# **Applications**





#### **Large castings and structures**

- Automotive tool making (cast blanks for forming tools, e.g. for side and floor panels, fenders)
- Machine building (e.g. injection molding machines, welded assemblies)



# **Applications**






### Shipbuilding

- Marine propellers
- MRO



# **Applications**





### Wind power

- Rotor blades and molds
- Wind turbine housings



# Automated Set-up



ZEISS ATOS LRX is compatible with **ScanBox Series 8**. In this way the system can be used as an automated solution.

- ScanBox Series 8 is specially designed for big parts
- Especially used in the automotive industry for quality assurance in car body manufacturing or crash tests

For projects with more specific requirements such as extremely large parts, **individual measuring cells** can be installed.



The German Siempelkamp Gießerei has installed the world's largest non-contact robot measuring cell together with ZEISS, to ensure precise quality of their very large castings.

# **ATOS 5 Series**

# Product overview











#### **ATOS 5 for Airfoil**

Precise scanning of smallest details

- Optimized, shortened working distance
- Extremely high stability in automated applications

#### ATOS 5

High-speed 3D scanning system

- Highest data quality in short measuring time
- Precise coverage of complex geometries

#### ATOS 5X

Automated scanning for large measuring areas

- Laser Light Compressor for extremely bright light
- Large-field 3D scanning for measuring areas up to 1,000 mm

#### **ATOS LRX**

3D scanning for very large volumes

- Fast scanning of very large surfaces
- Based on ATOS 5X technology

### **ZEISS ATOS Series**

**Technical Data** 



	ATOS 5X	ATOS 5 (12M)	ATOS 5 (8M)	ATOS 5 for Airfoil	ATOS LRX
Light source	laser	LED	LED	LED	Laser
Laser class	2/3B *	-	-	-	2
Points per scan	12 million	12 million	8 million	12 million	12 million
Weight	approx. 14 kg	approx. 14 kg	approx. 14 kg	approx. 14 kg	approx. 17 kg
Dimensions	approx. 550 mm × 320 mm × 200 mm				approx. 950 mm × 320 mm × 200 mm
Housing	dustproof, splashproof				
Cable length	fiber optic cable up to 30 m				10 m
Operating system	Windows 10				
Measuring volumes	320, 500, 700, 1000	170, 320, 500, 700, 1000	170, 320, 500, 700, 1000	100, 170, 270, 400	2000
Measuring area [mm²]	320 × 250 – 1000 × 800	170 × 140 – 1000 × 800	170 × 140 – 1000 × 800	100 × 70 − 400 × 300	2000 × 1500
Point distance [mm]	0.08 - 0.25	0.05 - 0.25	0.06 – 0.29	0.03 - 0.1	0.479
Camera angle	27.5°	27.5°	27.5°	27.5°	27°
Working distance [mm]	880	880	880	530	1810

<sup>\*</sup> According to standard IEC 60825-1: In 2014, classified as a Class 2 laser in automated use and as a Class 3B laser in manual use. (safety distance without safety goggles > 700 mm).

# **ZEISS Industrial Quality Solutions**

# Customer segments





Automotive, NEV, ICE, car body





Machine tools, mechanical engineering and heavy machinery



**Power and energy** 



**Medical technology** 



**Aerospace and defense** 



**Electronics** 

# **ZEISS Industrial Quality Solutions**

Software, systems & service





### **ZEISS Quality Suite – Metrology Software**







**Optical systems** 



X-ray systems



**Industrial microscopy** 

#### **Automated solutions**

#### **Value-adding services**

# **ZEISS Industrial Quality Solutions**

ZEISS

Our comprehensive portfolio supports all facets of production











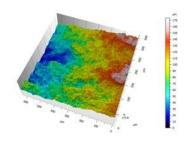
Large

Small


Nanometers


#### Millimeters

#### Resolution











Seeing beyond